

## ISN T8-Cat6 IMPEDANCE STABILIZATION NETWORK (ISN) FOR UNSCREENED BALANCED PAIRS



- For use with one, two, three, or four unscreened balanced pairs
- Refers schematic circuit example in CISPR 22/32 Figure D.3/G.3
- Intended for connection to cable category 6
- 1000BaseT and PoE application
- Can be used as CDN for IEC/EN 61000-4-6 immunity tests

### Standards:

- CISPR 16-1-2
- CISPR 22
- CISPR 32
- IEC/EN 61000-4-6
- And others

Impedance stabilization networks (ISN, or with CISPR 16-1-2 called AAN: asymmetric artificial network) are defined for measuring of conducted common mode disturbances at information technology equipment (ITE) as required in CISPR 22 and CISPR 32. The ISN is placed between the equipment under test (EUT) and auxiliary equipment (AE) or load which are necessary for the operation of the EUT. The ISN establishes the common-mode termination impedance for the EUT's telecommunications port during measurement and emulates the unsymmetrical contribution (longitudinal conversion loss, LCL) of the connected line. Different ISNs are available in relation to the line category, line numbers and pin-arrangement.

The ISN T8-Cat6 is designed for measurements on up to four unscreened single balanced pairs with cable category cat. 6. It can also be used as CDN for immunity testing according IEC/EN 61000-4-6 up to 80 MHz.

### **Technical specifications**

Frequency range:	150 kHz to 80 MHz
Line parameters:	1 up to 4 pair(s)
Power rating (EUT and AE port)	
AC max. voltage (line to ground):	63 V
DC max. voltage (line to ground):	100 V
Current max.:	600 mA (line), 1200 mA (pair)
Test voltage:	200 VDC, 2 sec
Common mode impedance (EUT port)	
150 kHz to 30 MHz:	150 Ω ±20 Ω
30 MHz to 80 MHz:	150 Ω +60 Ω /-45 Ω
Phase angle (EUT port) 150 kHz to 30 MHz:	0° ±20°
Coupling path (In/Out port/EUT)	
Connection:	BNC 50 Ω
RF voltage:	<15 V
Frequency range:	150 kHz to 80 MHz
Voltage division factor (RF input to EUT port)	
150 kHz to 30 MHz:	9.5 dB ±1 dB
30 MHz to 80 MHz:	9.5 dB ±2 dB
Transmission bandwidth* (wanted signal) EUT/AE: B3 dB	250 MHz sin. typical
LCL* (EUT)	
Cat. 6 150 kHz to 2 MHz:	75 dB to 74.4 dB ±3 dB
Cat. 6 2 MHz to 30 MHz:	74.4 dB to 59.3 dB +6/-3 dB
Decoupling of common mode disturbances (EUT/AE)	
150 kHz to 1.5 MHz/30 MHz:	≥35 dB to ≥55 dB/≥55 dB
Crosstalk* (PSELFEXT) (EUT/AE) 1 MHz to 250 MHz:	≥61 dB to ≥15 dB

\*) all balanced parameters are in relation to a symmetrical load of 100  $\Omega$ 





# ISN T8-Cat6 IMPEDANCE STABILIZATION NETWORK (ISN) FOR UNSCREENED BALANCED PAIRS



ISN T8-Cat6 with view to the EUT connection RJ45


### **Mechanical specifications**

Dimensions in mm (W x H x D):	105 x 65 x 110
Dimensions in mm (W x H x D) (storage case):	400 x 300 x 110
Weight:	approx. 550 g
Weight (storage case with ISN):	approx. 1700 g

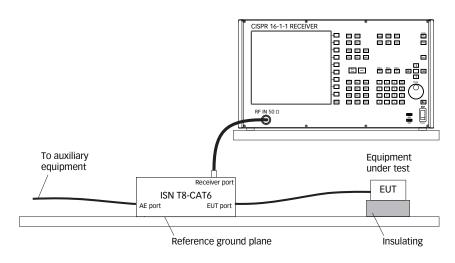
## Application

### Pin-arrangement for EIA/TIA T568B

		Pair 1/	Pair 2/	Pair 3/	Pair 4/
		Pin 4,5	Pin 1,2	Pin 3,6	Pin 7,8
Token ring, ISDN basic rate access/S0	RJ45	Х		Х	
ISDN primary rate access (2Mbps)	RJ45	Х	Х		
10BaseT, 100BaseTX	RJ45		Х	Х	
100BaseT4, 100Base VG-AnyLan, 1000BaseT	RJ45	Х	Х	Х	Х
ATM, FDDI, TP-PMD	RJ45		Х		Х
IBM 3270	RJ45		Х		



### Typical measuring setup



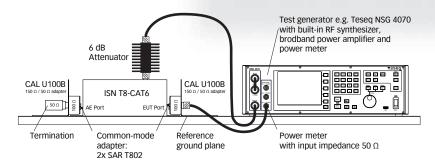


## ISN T8-Cat6 IMPEDANCE STABILIZATION NETWORK (ISN) FOR UNSCREENED BALANCED PAIRS

### Application for immunity testing

The described ISN T8-Cat6 is appropriate for immunity tests of IEC/EN 61000-4-6. Optional available are the parts for the level setting (test setup calibration)  $2 \times CAL$  U100B (150  $\Omega$ /50  $\Omega$  adapter),  $2 \times SAR$  T802 (common mode adapter for RJ45) and A 50-N (50  $\Omega$  termination, N type).

### Typical setup for stress level setting according IEC/EN 61000-4-6



## Model No. and options

Part number	Description
248715	ISN T8-Cat6
	Impedance Stabilization Network (AAN) for CISPR 22/32/16-1-2 for
	up to eight balanced lines for cable cat.6 in storage case
97-248550	ISN T8-TC
	Traceable calibration (ISO17025), order only with ISN T8/T8-Cat6
248580	CAS ISN
	Calibration kit for ISN T8 and ISN T4
248631	CAS ISN extension for cat. 6
	Adapter parts for calibration of ISN T8-Cat6, requires CAS ISN
247825	CAL U100B*
	Universal calibration unit (150 $\Omega$ /50 $\Omega$ adapter)
242428	SAR T802*
	Common mode adapter for RJ45 (unscreened)
AX-000452	A 50-N
	Termination 50 $\Omega$ , N type, male, 1 Watt, 2.5 GHz

\*) The IEC/EN 61000-4-6 setup for stress level setting requires the adapters two times each.



#### Teseg GmbH

Landsberger Str. 255 · 12623 Berlin · Germany T +49 30 56 59 88 35 F +49 30 56 59 88 34 desales@teseq.com **www.teseq.com** 

#### © November 2014 Teseq®

Specifications subject to change without notice. Teseq® is an ISO-registered company. Its products are designed and manufactured under the strict quality and environmental requirements of the ISO 9001. This document has been carefully checked. However, Teseq® does not assume any liability for errors or inaccuracies.

#### 82-248715 E03 November 2014

